LOT	
13	8
MELTER	-
CE	1.4
BW	4.0
WW	54
YW	84
Milk	31
M&G	58
REA	.32
Marb	.09
CHB	\$27
	9

LOT

139

CE..... 2.4 BW..... 2.6

WW..... 52

YW..... 83

Milk.... 24

M&G... 50

REA.... .35

CHB....\$25

MONTANA MISS 005X

<u>1/21/10 • #43086077</u>	* = SOD, CHB, DLF, IEF	
CL 1 DOMINO 206M HH Advance 6001S HH MISS Advance 1088L <i>DOD, DLF, IEF</i>	CL 1 DOMINO 9126J 1ET * CL 1 DOMINETTE 825H <i>DOD, DLF, IEF, HYF</i> CL 1 DOMINO 824H <i>SOD, DLF, IEF</i> HH MS ADVANCE 8016H	
JA L1 DOMINO 6002S Montana MISS 822U Montana MISS 644 et	GB L1 DOMINO 935C CHB, DLF, IEF JA L1 DOMINETTE 9203 CL 1 DOMINO 9126J 1ET * MONTANA MISS 6154 DOD	
 PE to CL 1 Domino 849U, 4-2-11 to 5-15-11. PE to CL 1 Domino 0100X, 5-16-11 to 8-10-11. Dam sells as Lot 70. Ranks in the top 1% of the breed for Milk and M&G and the top 25% or better for CE, WW, YW, REA and CHB. 		
A nimented red neeked cal	id marked 60018 downhor	

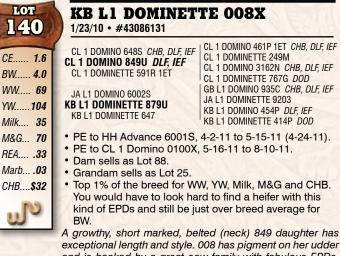
A pigmented, red necked, solid marked 6001S daughter that is very thick and meaty. She is long made with spring of rib and a powerful cow family backing her. Grandam, 644, is a full sister to KB L1 Domino 655 ET. 005 has powerful EPDs and a dam with a +33 Milk and a 114 WR.



LOT 138 • MONTANA MISS 005X Pasture exposed to CL 1 Domino 849U, 4-2-11 to 5-15-11. Pasture exposed to CL 1 Domino 0100X, 5-16-11 to 8-10-11.

KB L1 DOMINETTE (1/22/10 • #43085942	DO6X * = SOD, CHB, DLF, IEF	RE
L1 DOMINO 03396 <i>CHB, DLF, IEF</i> CL 1 DOMINO 6105S CL 1 DOMINETTE 243M KB L1 DOMINO 521R <i>CHB, DLF, HYF, IEF</i> KB L1 DOMINETTE 731T KB L1 DOMINETTE 592R	L1 DOMINO 00552 L1 DOMINETTE 96893 DOD CL 1 DOMINETTE 96893 DOD CL 1 DOMINO 9126J 1ET * CL 1 DOMINO 9126J 1ET * CL 1 DOMINO 3138N 1ET CHB MONTANA MISS 310 DOD RCH ADVANCE 2139 DLF, IEF KB AMY 393	
 PE HH Advance 6001S, 4-2-11 td PE to CL 1 Domino 0100X, 5-16- Top 15% or better for CE, WW, M CHB. Very acceptable BW, strong grow good carcass EPDs. 	11 to 8-10-11. lilk, M&G, REA and	JEN.
This pigmented, deep, high volu		

This pigm daughter has width through her chest, top and quarter. 006 should add muscle and pounds to her offspring. Dam 731 is a long made, sharp fronted 521 daughter with a +29 Milk.



exceptional length and style. 008 has pigment on her udder and is backed by a great cow family with fabulous EPDs. Dam 879 (Lot 88) is a long, solid marked, young cow with a 122 WR, +94 YW and +39 Milk. 647 has a 109 WR, +94 YW and +39 Milk and 414 has +92 YW and +32 Milk.



LOT 139 • KB L1 DOMINETTE 006X Pasture exposed to HH Advance 6001S, 4-2-11 to 5-15-11 (4-11-11). Pasture exposed to CL 1 Domino 0100X, 5-16-11 to 8-10-11.



LOT 140 • KB L1 DOMINETTE 008X Pasture exposed to HH Advance 6001S, 4-2-11 to 5-15-11 (4-24-11). Pasture exposed to CL 1 Domino 0100X, 5-16-11 to 8-10-11.

LOT	
141	
AND -THE .	
CE 3.2	
BW 2.4	
WW 51	
YW 81	
Milk 26	
M&G 51	
REA28	
Marb .14	
CHB \$26	

MONTANA MISS 009X

J	1/24/10 • #43085767	* = SOD, CHB, DLF, IEF
2	L1 DOMINO 03396 <i>CHB DLF, IEF</i> CL 1 DOMINO 6105S CL 1 DOMINETTE 243M	L1 DOMINO 00552 L1 DOMINETTE 96893 <i>DOD</i> CL 1 DOMINO 9126J 1ET * CL 1 DOMINETTE 8151H
1 1 5	CL 1 DOMINO 9126J 1ET * Montana MISS 488P et <i>DLF, IEF</i> HH MS Advance 5048E	HH ADVANCE 767G 1ET * CL 1 DOMINETTE 490 DOD HH ADVANCE 249B SOD, DLF HH MISS ADVANCE 391C
1 8	 PE to CL 1 Domino 0100X, 4-5-1 Sister sells as Lot 34. Ranks in top 10% of the breed for 	

CHB. She also has way above average up to top 15% for BW, WW, YW, REA and Marb.

Here is a royally bred heifer with a lot of total mass, depth, thickness and doability. 009 has good pigment, is very correct with a super pedigree going back to one of Holden's top cows, 391. Dam, 488, has a 103 WR and a +31 milk. She is a meaty, thick, excellent milker that always has a top end calf.



LOT 141 • MONTANA MISS 009X Pasture exposed to CL 1 Domino 0100X, 4-5-11 to 8-10-11.

(ьот 142
1	CE 4.4
l	BW 2.4
	WW 62
	YW 98
	Milk 29
l	M&G 60
	REA .20
	Marb .19
	CHB \$29
	June 1

MONTANA MISS O 1/25/10 • #43086083	13X * = SOD, CHB, DLF, IEF
CL 1 DOMINO 590R <i>CHB, DLF, IEF</i> CL 1 DOMINO 7110T <i>CHB</i> CL 1 DOMINETTE 332N <i>DOD</i> CL 1 DOMINO 592R 1ET <i>CHB</i> MONTANA MISS 845U JA L1 DOMINETTE 0220	CL 1 DOMINO 246M SOD, DLF, IEF CL 1 DOMINETTE 258M CL 1 DOMINETTE 258M CL 1 DOMINO 9126J 1ET * CL 1 DOMINO 9126J 1ET * CL 1 DOMINETTE 875H CL 1 DOMINETTE 974J CL 1 DOMINETTE 974J CL 1 DOMINETTE 7809 DOD
 PE to CL 1 Domino 0100X, 4 Dam sells as Lot 76. Grandam sells as Lot 1. Ranks in the top 1% of the b WW, YW, Milk and CHB, top Marb. and top 25% for BW. 0 EPDs. 	reed for M&G, top 2% for 4% for CE, top 10% for

Here is a top 7110 daughter that is very trim up front and long. She is a pigmented, short marked heifer that is deep flanked. It is hard to find a heifer for sale as good as 013 with her EPDs and a dam as good as 845, Lot 76.



LOT 142 • MONTANA MISS 013X Pasture exposed to CL 1 Domino 0100X, 4-5-11 to 8-10-11 (4-13-11).

143	MONTANA MISS 014X 1/26/10 • #43086086		
CE 2.7 BW 3.5	CL 1 DOMINO 648S CHB, DLF, IEF CL 1 DOMINO 849U DLF, IEF CL 1 DOMINETTE 591R 1ET CL 1 DOMINETTE 591R 1ET CL 1 DOMINETTE 767G DOD		
WW 67 YW 98 Milk 29	JA L1 DOMINO 6002SGB L1 DOMINO 935C CHB, DLF, IEFMONTANA MISS 851UJA L1 DOMINETTE 9203MONTANA MISS 497PHA DVANCE 0072K DLF, IEFMONTANA MISS 247		
M&G 63 REA30 Marb03 CHB\$31	 PE to HH Advance 6001S, 4-2-11 to 5-15-11. PE to CL 1 Domino 0100X, 5-16-11 to 8-10-11 (5-16-11). Dam sells as Lot 79. Top 1% of the breed for WW, M&G and CHB, top 2% for Milk, top 3% for YW and top 15% of the breed for CE and strong REA and BW EPDs. 		
ພື	A very growthy, extra long from head to tail 849U daughter that is very short marked. 849, 6002 and 0072 all took the white off and produced super females. Look 014 over, then check out her elite EPDs117 WR. This heifer has tremen- dous potential.		



LOT 143 · MONTANA MISS 014X Pasture exposed to HH Advance 6001S, 4-2-11 to 5-15-11. Pasture exposed to CL 1 Domino 0100X, 5-16-11 to 8-10-11 (5-16-11).

14	4
CE	2.7
BW	3.1
WW	54
YW	91
Milk	25
M&G	53
REA	.26
Marb	.16
CHB	\$29
R	0

MONTANA MISS 019X 1/27/10 • #43086073

	1/21/10 #40000010	
~	KB L1 DOMINO 218 <i>CHB, DLF, IEF</i> KB L1 DOMINO 826U KB L1 DOMINETTE 636	HH ADVANCE 7046G <i>DLF, IEF</i> MONTANA MISS 011 CL1 DOMINO 180L <i>CHB, DLF, IEF</i> KB L1 DOMINETTE 323 <i>DOD</i>
1 1 5	KB L1 DOMINO 632 <i>CHB, DLF, IEF</i> Montana Miss 8100 Montana Miss 494P et	CL 1 DOMINO 417P <i>CHB, DLF, IEF</i> KB L1 DOMINETTE 415P JH MARK 9454 1ET MONTANA MISS J336 <i>DOD</i>
3	 PE to CL 1 Domino 849U, 4-2 PE to CL 1 Domino 0100X, 5- Dam sells as Lot 67. 	

- Top 10% of the breed for WW, YW and Milk, top 3% of the breed for M&G and CHB.
- · She has strong carcass EPDs and calving ease and a birth weight below average.

This red necked, short marked 826 daughter is one of our favorites. 019 has frame, length, volume and trimness up front. 826 was our 2009 high seller by 218 and Lot 23. We used him the last two years with good results, and 019 is one of the best. Dam 810 has a 114 WR and goes back to the great 336 cow.



CHB....\$28

MONTANA MISS 020X 1/27/10 • #43085475

	1/21/10 • #43063475	* = SOD, CHB, DLF, IEF
	CL 1 DOMINO 206M HH ADVANCE 6001S HH MISS ADVANCE 1088L <i>DOD, DLF, IEF</i> CL 1 DOMINO 484 <i>SOD, DLF, IEF</i> MONTANA MISS 310 <i>DOD</i> MONTANA MISS 837	CL 1 DOMINO 9126J 1ET * CL 1 DOMINETTE 825H DOD, DLF, HYF, IE CL 1 DOMINO 824H SOD, DLF, IEF HH MS ADVANCE 8016H L1 DOMINO 890061 DLF, IEF CL 1 DOMINO 7603 2ET JA L1 DOMINO 503 2ET SOD MONTANA MISS J236 DOD
	 PE to CL 1 Domino 0100X, 4 Dam sells as Lot 12. Sisters sell as Lots 22 & 130. Top 2% of the breed for Milk, M&G and above breed avera and CHB. 	top 5% of the breed for
ļ	There is no guess work in this to 310 has had has been a prod	

feminine fronted 6001 daughter that is correct with a lot of spring of rib and total volume. Great pedigree, outstanding individual and proven potential. Dam 310, Lot 12, is the dam of herd bulls, KB L1 Domino 521R and KB L1 Domino 842U.

ьот 146	MONTANA MISS 02 1/27/10 • #43086085	* = SOD, CHB, DLF, IEF
CE 4.5 BW 3.0 WW 60 YW 91 Milk 23	CL 1 DOMINO 590R <i>CHB, DLF, IEF</i> CL 1 DOMINO 7110T <i>CHB</i> CL 1 DOMINETTE 332N <i>DOD</i> CL 1 DOMINO 417P <i>CHB, DLF, IEF</i> MONTANA MISS 847U ET MONTANA MISS 295	CL 1 DOMINO 246M SOD, DLF, IEF CL 1 DOMINETTE 258M CL 1 DOMINETTE 258M CL 1 DOMINETTE 875H CL 1 DOMINETTE 875H CL 1 DOMINETTE 0112K 1ET HH ADVANCE 0072K DLF, IEF MONTANA MISS 037 DDD
M&G 53 REA19 Marb19	• PE to CL 1 Domino 849U, 4-2 • PE to CL 1 Domino 0100X, 5- • Dam sells as Lot 78. • Top 4% of the breed for WW	-11 to 5-15-11. 16-11 to 8-10-11.

% of the breed for WW, M&G and CHB and top 15% for YW, Milk, CE and Marb.

A pigmented, short marked, trim fronted 7110 daughter that is long necked, long sided with a square rump. Every cow in 021's pedigree has been a producer with many being donor cows. We feel 849 crossed on 7110 daughters will be exciting. Dam, 847, is a super 417 daughter with a 108 WR and a fabulous cow family.



LOT 144 • MONTANA MISS 019X Pasture exposed to CL 1 Domino 849U, 4-2-11 to 5-15-11. Pasture exposed to CL 1 Domino 0100X, 5-16-11 to 8-10-11.



LOT 145 • MONTANA MISS 020X Pasture exposed to CL 1 Domino 0100X, 4-5-11 to 8-10-11.



LOT 146 • MONTANA MISS 021X Pasture exposed to CL 1 Domino 849U, 4-2-11 to 5-15-11. Pasture exposed to CL 1 Domino 0100X, 5-16-11 to 8-10-11.

1	1412
T	CE 2.
	BW 2.3
L	WW 47
	YW 7
	Milk 2
L	M&G 5
	REA3
l	Marb 1 4
	CHB \$2
L	

TOT

MONTANA MISS 022X 1/27/10 • #43085456

JNHR DIAMOND ET 414B SOD MONTANA MISS 235

MONTANA MISS 909

CL 1 DOMINO 206M HH ADVANCE 5212R CHB, DLF, IEF HH ADVANCE 8086U DLF, IEF HH MISS ADVANCE 1028L DLF. IEF HH ADVANCE 396N CHB, DLF, IEF HH MISS ADVANCE 5143R DLF, IEF HH MISS ADVANCE 2129M DOD, DLF, IEF BEL L DIAMOND 12Z ET CH AP AMY 41Y HH ADVANCE 7046G DLF, IEF MONTANA MISS J336 DOD

- PE to CL 1 Domino 0100X, 4-5-11 to 8-10-11 (4-8-11).
 - Sister sells as Lot 112. • Top 5% for Milk and M&G, top 35% for BW, WW, YW
 - and CHB.

This is one good 8086 heifer. She has frame, length, thickness and volume. We are really impressed by our 8086 calves and these yearling heifers are special. Her dam, 235, is a top 414 daughter Marvin Fisher, IA purchased that goes back to the great 336 donor cow that did so much here. 235 has a tremendous 7113 bull calf on her now.



LOT 147 • MONTANA MISS 022X Pasture exposed to CL 1 Domino 0100X, 4-5-11 to 8-10-11 (4-8-11).

148
CE 3.8
BW 2.1
WW 46
YW 80
Milk 28
M&G 51
REA13
Marb .09
CHB \$24
J

MONTANA MISS 032X 1/31/10 • #43086081

KB L1 DOMINO 218 CHB, DLF, IEF KB L1 DOMINO 826U

KB L1 DOMINETTE 636

MONTANA MISS 3110

HH ADVANCE 7046G DLF, IEF **MONTANA MISS 011** CL1 DOMINO 180L CHB, DLF, IEF KB L1 DOMINETTE 323 DOD CL 1 DOMINO 3138N 1ET CHB KB L1 DOMINO 521R CHB, DLF, HYF, IEF MONTANA MISS 829U MONTANA MISS 310 DOD HH ADVANCE 0072K DLF. IEF **MONTANA MISS 171**

- PE to HH Advance 6001S, 4-2-11 to 5-15-11 (4-4-11).
- PE to CL 1 Domino 0100X, 5-16-11 to 8-10-11.
- Dam sells as Lot 73.
 - Top 3% of the breed for Milk, top 10% for M&G and CE and top 35% or better for BW, WW, YW, Marb. and CHB.

A really trim fronted, pigmented 826 heifer that has length, thickness and a lot of volume. Some of the best cattle we have produced are in this heifer's pedigree. Dam 829 is a great looking cow that is the kind that will produce herd bulls. 3110 and 171 were both top cows that really milked.

LOT 149	MONTANA MISS 2/01/10 • #43085916	035X * = SOD, CHB, DLF, IEF		
CE 2.9 BW 2.6 WW 48 YW 77 Milk 29	HH ADVANCE 5212R CHB, DLF, IEF HH ADVANCE 8086U DLF, IEF HH MISS ADVANCE 5143R DLF, IEF CL 1 DOMINO 9126J 1ET * MONTANA MISS 644 ET MONTANA MISS 6154 DOD	CL 1 DOMINO 206M HH MISS ADVANCE 1028L <i>DLF, IEF</i> HH ADVANCE 396N <i>CHB, DLF, IEF</i> HH MISS ADVANCE 2129M <i>DOD, DLF, IEF</i> HH ADVANCE 767G 1ET * CL 1 DOMINETTE 490 <i>DOD</i> HH ADVANCE 311C <i>SOD</i> MONTANA MISS J938		
M&G 54 REA50 Marb10 CHB\$22	 PE to CL 1 Domino 849U, 4 PE to CL 1 Domino 0100X, Sisters sell as Lots 70 and Ranks in the top 2% of the M&G, top 10% for REA and and BW. 	4-2-11 to 5-15-11. , 5-16-11 to 8-10-11. 109. breed for Milk, top 5% for		
ຟື	A big, short marked, correct to in her depth of rib. She is ver- straight, strong top. Dam, 64- chased that is freckle faced is a full sister to KB L1 Domi	ry smooth up front and has a 4, is a cow Marvin Fisher pur- with excellent milk, and she		



LOT 148 • MONTANA MISS 032X Pasture exposed to HH Advance 6001S, 4-2-11 to 5-15-11 (4-4-11). Pasture exposed to CL 1 Domino 0100X, 5-16-11 to 8-10-11.



LOT 149 • MONTANA MISS 035X Pasture exposed to CL 1 Domino 849U, 4-2-11 to 5-15-11. Pasture exposed to CL 1 Domino 0100X, 5-16-11 to 8-10-11.

daughters selling.

	150
1	CE 1.1
	BW 3.0
	WW 49
	YW 76
	Milk 27
	M&G 51
	REA27
	Marb .20
	CHB \$25
	-

TOT

MONTANA MISS 038X * = SOD, CHB, DLF, IEF 2/01/10 • #43086405 ** = DOD, DLF, HYF, IEF

CL 1 DOMINO 206M HH ADVANCE 6001S HH MISS ADVANCE 1088L DOD, DLF, IEF	CL 1 DOMINO 9126J 1ET * CL 1 DOMINETTE 825H ** CL 1 DOMINO 824H <i>SOD, DLF, IE</i>
CL 1 DOMINO 417P <i>CHB, DLF, IEF</i> MONTANA MISS 7146T L1 DOMINETTE 05417 <i>DLF, HYF, IEF</i>	HH MS ADVANCE 8016H CL 1 DOMINO 212M * CL 1 DOMINETTE 0112K 1ET L1 DOMINO 02492 L1 DOMINETTE 01502 <i>DOD</i>
• PE to CL 1 Domino 0100X, 4-5 • Top 4% of the breed for Milk, to	op 10% for M&G and

CHB, top 35% for BW, WW and YW, and she also has strong carcass traits that are way above average.

A pigmented, short marked 6001 daughter that is very long and feminine yet still has good thickness. Her dam, 7146, was a top young cow that died of an injury in July, thus 038 pretty much raised herself. Her dam, 05417 was sold to B&D Herefords, KS. This was a great cow family, and we feel 038 will be a top prospect and bred to 0100 - could be exciting.



LOT 150 • MONTANA MISS 038X Pasture exposed to CL 1 Domino 0100X, 4-5-11 to 8-10-11 (4-21-11).

LOT 151 • MONTANA MISS 044X

Pasture exposed to CL 1 Domino 0100X, 4-5-11 to 8-10-11 (4-21-11).

ьот 151
CE 0.3
BW 4.6
WW 53
YW 81
Milk 25
M&G 51
REA27
Marb .10
CHB \$25
ູ

MONTANA MISS 044X		
2/02/10 • #43085944	* = SOD, CHB, DLF, IEF	
L1 DOMINO 03396 <i>CHB, DLF, IEF</i> CL 1 Domino 6105S CL 1 Dominette 243M	L1 DOMINO 00552 L1 DOMINETTE 96893 <i>DOL</i> CL 1 DOMINO 9126J 1ET * CL 1 DOMINO 9126J 1ET *	
KB L1 DOMINO 450P <i>CHB, DLF, IEF</i> MONTANA MISS 736T MONTANA MISS 389 <i>DOD, DLF, IEF</i>	CL 1 DOMINO 9126J 1ET * MONTANA MISS 037 <i>DOD</i> HH ADVACNE 0072K <i>DLF, IEF</i> MONTANA MISS 1128	
 PE to CL 1 Domino 0100X, 4-5-11 Dam sells as Lot 43. Grandam sells as Lot 13. Top 10% for Milk M&G and CHB 		


1% for Milk, M&G and CHB, top 15% for WW and top 25% for YW and Marb.

A big, deep made 6105 daughter that is thick and massive. We feel heifers with length and volume like 044 have tended to make better cows. And it does not hurt to have a dam and grandam as good as these. Both are highly pigmented with super volume. Dam 736 has a 109 WR and +30 Milk.

CL 1 DOMINO 206M

CL 1 DOMINO 048K DLF, IEF

CL 1 DOMINETTE 8104H 1ET JNHR DIAMOND ET 414B SOD



LOT 152 • KB L1 DOMINETTE 051X Pasture exposed to CL 1 Domino 849U, 4-2-11 to 5-15-11. Pasture exposed to CL 1 Domino 0100X, 5-16-11 to 8-10-11.

KB AMY 1157 DOD JNHR I	DIAMOND ET 414B <i>SOD</i> DOMINETTE 7130		
 PE to CL 1 Domino 849U, 4-2-11 PE to CL 1 Domino 0100X, 5-16- 		A CONTRACTOR OF THE OWNER	and the lot of the lot
• Grandam sells as Lot 4.		ALC: NO	S SA THE R. LANS
 Ranks in the top 2% of the breed top 20% for WW. YW and CHB. 	d for Milk and M&G and	ALL STAND	A STATE OF A

Baker Herefords Brood Cow Spectacular ~ Complete Dispersion

KB L1 DOMINETTE 051X

Being bred to 849 could produce an outstanding calf. 051 has a fabulous cow family backing her. Dam 620 has a 107

WR and a +30 Milk, and 1157 is a Dam of Distinction and

2/05/10 • #43085907

HH ADVANCE 5212R CHB, DLF, IEF HH ADVANCE 8086U DLF, IEF

HH MISS ADVANCE 5143R DLF, IEF

CL 1 DOMINO 373N CHB, DLF, IEF KB L1 DOMINETTE 620

a foundation cow.

1	ALC: NO.
	CE 0.5
	BW 3.4
	WW 51
	YW 82
	Milk 31
1	M&G 56
	REA31
	Marb 08
	CHB \$21
	ູ

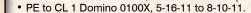
TOT

152

ьот 153	MONTANA MISS 055X * = SOD, CHB, DLF, IEF 2/05/10 • #43086415 ** = DOD, DLF, HYF, IEF
CE 3.9 BW 2.5	CL 1 DOMINO 3138N 1ET CHB KB L1 DOMINO 521R CHB, DLF, HYF, IEF MONTANA MISS 310 DOD CL 1 DOMINO 9126J 1ET * CL 1 DOMINO 9126J 1ET * CL 1 DOMINO 9126J 1ET * CL 1 DOMINO 484 SOD, DLF, IEF MONTANA MISS 337
WW 45 YW 78 Milk 29	CL 1 DOMINO 5131E SOD, DLF, IEF RCH L1 DOMINETTE 9071 DLF, IEF RB L1 DOMINETTE 5034 CL 1 DOMINETTE 0046 HH ADVANCE 249B SOD, DLF RB L1 DOMINETTE 2041
M&G 51 REA08 Marb09 CHB\$21	 PE to HH Advance 6001S, 4-2-11 to 5-15-11 (4-2-11). PE to CL 1 Domino 0100X, 5-16-11 to 8-10-11. Sister sells as Lot 102. Top 2% of the breed for Milk, top 10% for M&G, top 25% or better for BW, Marb. and CHB.
ພື	We sure hate to let this deep, long 521 daughter go. She is a pigmented heifer with lots of guts with a square rump and deep quarter. Dam 9071 was a Rock Creek cow we purchased from Holdon's that through in the bord until abo

purchased from Holden's that stayed in the herd until she was 12 years old. We think 055 has the birth weight, performance, EPDs and milk to be a great cow.





REA.... .64 Grandam sells as Lot 4. Marb...-.10

KB AMY 1157 DOD

LOT

154

CE..... 3.8

BW..... 3.2

WW..... 50

YW..... 83

Milk.... 29

M&G... 54

CHB....\$25

• Top 2% of the breed for Milk, M&G and REA, top 10% of the breed for CE and CHB and WW and YW at 25% and 20% respectively.

A highly pigmented, red necked, short marked 655 daughter that has a lot of length, depth of side with good thickness. Her quality, EPDs and maternal background will merit your attention. Dam 525 is a Fisher cow that we really like and has a +32 Milk and a beautiful heifer on her now.

гот 155	MONTANA MISS 070X 2/08/10 • #43085940 * = \$00, CHB, DLF, IEF			
CE 3.0 BW 1.6 WW 48 YW 78	L1 DOMINO 03396 <i>CHB, DLF, IEF</i> CL 1 DOMINO 6105S CL 1 DOMINETTE 243M CL 1 DOMINETTE 243M CL 1 DOMINO 9126J 1ET* MONTANA MISS 728T MONTANA MISS 756 L1 DOMINO 00552 L1 DOMINETTE 96893 <i>DO</i> CL 1 DOMINETTE 96893 <i>DO</i> DO <i>DO</i> <i>DO</i> <i>DO</i> <i>DO</i> <i>DO</i> <i>DO</i> <i>DO <i>DO</i> <i>DO</i> <i>DO</i> <i>DO</i> <i>DO</i> <i>DO</i> <i>DO</i> <i>DO</i> <i>DO</i> <i>DO</i> <i>DO</i> <i>DO</i> <i>DO</i> <i>DO</i> <i>DO</i> <i>DO</i> <i>DO</i> <i>DO</i> <i>DO</i> <i>DO</i> <i>DO</i> <i>DO <i>DO</i> <i>DO</i> <i>DO</i> <i>DO</i> <i>DO</i> <i>DO</i> <i>DO</i> <i>DO <i>DO</i> <i>DO</i> <i>DO</i> <i>DO</i> <i>DO</i> <i>DO</i> <i>DO <i>DO</i> <i>DO</i> <i>DO</i> <i>DO</i> <i>DO <i>DO</i> <i>DO</i> <i>DO</i> <i>DO</i> <i>DO <i>DO</i> <i>DO</i> <i>DO</i> <i>DO <i>DO</i> <i>DO</i> <i>DO</i> <i>DO</i> <i>DO <i>DO</i> <i>DO</i> <i>DO <i>DO</i> <i>DO</i> <i>DO <i>DO</i> <i>DO</i> <i>DO <i>DO</i> <i>DO <i>DO</i> <i>DO</i> <i>DO <i>DO</i> <i>DO</i> <i>DO <i>DO</i> <i>DO <i>DO</i> <i>DO <i>DO</i> <i>DO <i>DO</i> <i>DO <i>DO</i> <i>DO <i>DO</i> <i>DO <i>DO</i> <i>DO <i>DO</i> <i>DO <i>DO</i> <i>DO</i> <i>DO <i>DO</i> <i>DO <i>DO</i> <i>DO <i>DO</i> <i>DO <i>DO</i> <i>DO <i>DO</i> <i>DO <i>DO</i> <i>DO <i>DO</i> <i>DO <i>DO</i> <i>DO <i>DO</i> <i>DO <i>DO</i> <i>DO <i>DO</i> <i>DO <i>DO</i> <i>DO <i>DO</i> <i>DO <i>DO</i> <i>DO <i>DO</i> <i>DO <i>DO</i> <i>DO <i>DO</i> <i>DO <i>DO</i> <i>DO <i>DO</i> <i>DO <i>DO</i> <i>DO <i>DO</i> <i>DO <i>DO</i> <i>DO</i> <i>DO <i>DO</i> <i>DO</i> <i>DO <i>DO</i> <i>DO <i>DO</i> <i>DO</i> <i>DO <i>DO</i> <i>D</i></i></i></i></i></i></i></i></i></i></i></i></i></i></i></i></i></i></i></i></i></i></i></i></i></i></i></i></i></i></i></i></i></i></i></i></i></i></i></i></i></i></i></i></i></i></i></i></i>			
Milk 26 M&G 50 REA37 Marb11 CHB\$25	 MONTANA MISS 503 PE to HH Advance 6001S, 4-2-11 to 5-15-11 (4-21-11). PE to CL 1 Domino 0100X, 5-16-11 to 8-10-11. Dam sells as Lot 40. Top 10% for Milk, M&G, CE and CHB, top 15% for BW and REA. She also has strong WW, YW and Marb. 			
ຟື	A very growthy, especially long necked and bodied 6105 daughter with good frame and depth of body. She has a tremendous dam. 728 that may have our best bull calf.			

728 is a special cow we would have flushed if not for this sale. Her dam, 756, and 503 were both donor cows. 070 has tremendous potential because of her dam's lineage and all the good things 6105 has done here.



LOT 153 • MONTANA MISS 055X Pasture exposed to HH Advance 6001S, 4-2-11 to 5-15-11 (4-2-11). Pasture exposed to CL 1 Domino 0100X, 5-16-11 to 8-10-11.



LOT 154 • KB L1 DOMINETTE 056X Pasture exposed to CL 1 Domino 849U, 4-2-11 to 5-15-11 (5-13-11). Pasture exposed to CL 1 Domino 0100X, 5-16-11 to 8-10-11.



LOT 155 • MONTANA MISS 070X Pasture exposed to HH Advance 6001S, 4-2-11 to 5-15-11 (4-21-11). Pasture exposed to CL 1 Domino 0100X, 5-16-11 to 8-10-11.

ьот 156	KB RIBLETT 072X 2/09/10 • #43085457	*
CE 0.0 BW 6.4	K 64H RIBSTONE LAD 157K ** F 157K RIBSTONE 763 CHB F 9126 DOMINETTE 417 DOD	STAN K 612 CL 1 F EXT
WW 62 YW 97 Milk 29	BAR-N CENTURION 921J KB MISS CENTURION 236 <i>DLF, IEF</i> KB L1 DOMINETTE 835	BP M LC1 8 JA L1 VR M
M&G 60 REA25	 PE to HH Advance 6001S, 4-2-1 PE to CL 1 Domino 0100X, 5-16 Sister sells as Lot 16. 	-11 to
Marb .17 CHB \$30	 From top 1% to 4% of the breed M&G and CHB and also strong cially Marb. 	carca
ຟື	Here is a super prospect that is but has extra pigment, is very short m bodied. She has good depth of ri strong Canadian pedigree and po	arked b plu

* = SOD, CHB, DLF, IEF ** = CHB, DLF, HYF, IEF NDARD 16E RIBSTONE 64H Z SUPER LADY 41G DOMINO 9126J 1ET * TRA LASS 273 MANNING ET 109G *CHB* 83A TRANSALTA LASS 36C 1 DOMINO 503 2ET *SOD* MS ADV E757 5ET

- 5-15-11 (4-3-11).
- to 8-10-11.

WW, YW, Milk, ass EPDs, espe-

a little different. 072 ed and is extra long us a big hip with a ul EPDs. Dam, 236, is a nine year old Fisher cow that is also dam of donor cow, Lot 16. She has a super udder and has a good HH Advance 9016W bull on her.

ьот 157	MONTANA MISS 07 2/10/10 • #43085759	4X * = SOD, CHB, DLF, IEF ** = DOD, DLF, HYF, IEF	
CE 1.2 BW 3.8	CL 1 DOMINO 206M HH ADVANCE 6001S HH MISS ADVANCE 1088L <i>DOD, DLF, IEF</i>	CL 1 DOMINO 9126J 1ET * CL 1 DOMINETTE 825H ** CL 1 DOMINO 824H SOD, DLF, IEF HH MS ADVANCE 8016H	
WW 39 YW 64 Milk 26	HH ADVANCE 7046G <i>DLF, IEF</i> MONTANA MISS 455P MONTANA MISS 756	CL 1 DOMINO 500E <i>SOD DLF, IEF</i> HH MISS ADVANCE 496D <i>DOD</i> JA L1 DOMINO 503 2ET <i>SOD</i> MONTANA MISS 503	
M&G 46 REA13 Marb03 CHB\$18	 PE to CL 1 Domino 849U, 4-2-11 to 5-15-11 (4-24-11). PE to CL 1 Domino 0100X, 5-16-11 to 8-10-11. Maternal sister to KB L1 Domino 641 herd bull. Sister sells as Lot 90. Top 6% of the breed for Milk and top 50% for BW. 		
ป	Here is a super long, very angular fronted 6001 daughter that has extra pigment. She is a broody looking heifer that goes back to the same cow family as Lot 40. Dam, 455, reject a great herd bull as a beiter two other top sale bulls		

raised a great herd bull as a heifer, two other top sale bulls and now two top daughters that sell.

ьот 158	KB L1 DOMINETTE 082X 2/11/10 • #43085872 *= 8	SOD, CHB, DLF, IEF	
CE 2.0 BW 3.9 WW 47 YW 80 Milk 36	CL 1 DOMINO 91260 181 CL 1 DOMINO 592R 1ET CHB CL 1 DOMINO 592R 1ET CHB CL 1 DOMINO 592R 1ET CHB CL 1 DOMINO 3113N DLF, IEF KB L1 DOMINETTE 533R KB AMY 1158 DOD	CE 767G 1ET * NETTE 490 <i>DOD</i> CE 629F <i>CHB</i> NETTE 543E 0 182L 1ET <i>DLF, IEF</i> VETTE 188L MOND ET 414B <i>SOD</i> NINETTE 7130	
M&G 60 REA24 Marb10 CHB\$24	 PE to HH Advance 6001S, 4-2-11 to 5-15-11. PE to CL 1 Domino 0100X, 5-16-11 to 8-10-11. Grandam sells as Lot 5. Sister sells as Lot 92. Top 1% of the breed for Milk and M&G and top 35% or better for CE, WW, YW, REA, Marb. and CHB. 		
ຟື	This feminine, smooth fronted 592 daughter has pigment and extra length and growth. Dam, 533, is a very long Fisher cow whose daughter, Lot 92, has our highest milk (+42) EPD. Other daughters have sold to Rothrock Here- fords, CO, and Sand Rock Ranch, WI. 082 has the genetic		

background to produce the kind that make money.



LOT 156 • KB RIBLET 072X Pasture exposed to HH Advance 6001S, 4-2-11 to 5-15-11 (4-3-11). Pasture exposed to CL 1 Domino 0100X, 5-16-11 to 8-10-11.



CL 1 DOMINO 958J



LOT 158 • KB L1 DOMINETTE 082X Pasture exposed to HH Advance 6001S 4-2-11 to 5-15-11. Pasture exposed to CL 1 Domino 0100X, 5-16-11 to 8-10-11.

Lот 159	MONTANA MISS 084 2/11/10 • #43095827	* = SOD, CHB, DLF, IEF	
CE 3.6 BW 3.0 WW 42 YW 69 Milk 24	KB L1 DOMINO 655 ET <i>CHB, DLF, IEF</i> KB L1 DOMINO 842U <i>DLF, IEF</i> MONTANA MISS 310 <i>DOD</i> KB L1 DOMINO 218 <i>CHB, DLF, IEF</i> MONTANA MISS 666 MONTANA MISS 498P	CL 1 DOMINO 9126J 1ET * MONTANA MISS 6154 <i>DOD</i> CL 1 DOMINO 484 <i>SOD, DLF, IEF</i> MONTANA MISS 837 HH ADVANCE 7046G <i>DLF, IEF</i> MONTANA MISS 011 HH ADVANCE 0072K <i>DLF, IEF</i> MONTANA MISS 1164	
M&G 45 REA .39 Marb 07	 PE to CL 1 Domino 0100X, 4-5-11 to 8-10-11 (4-10-11). Sister sells as Lot 93. Top 15% of the breed for Milk, CE and REA. 		
CHB \$20	Here is a very correct, stylish 842 daughter that is straight lined with good depth of side and total thickness. 084 comes from a low birth weight, good uddered lineage with		

excellent milking ability.



LOT 159 • MONTANA MISS 084X Pasture exposed to CL 1 Domino 0100X, 4-5-11 to 8-10-11 (4-10-11).

ьот 160	MONTANA MISS 087X 2/13/10 • #43085913		
CE 3.3 BW 3.7 WW 57 YW 90	CL 1 DOMINO 3138N 1ET CHB KB L1 DOMINO 521R CHB, DLF, HYF, IEF MONTANA MISS 310 DOD CL 1 DOMINO 3162N CHB, DLF, IEF MONTANA MISS 637 ET DLF, IEF		
Milk 35 M&G 63 REA12 Marb14 CHB\$27	 HH MS ADVANCE 5048E PE to HH Advance 6001S, 4-2-11 to 5-15-11 (4-12-11). PE to CL 1 Domino 0100X, 5-16-11 to 8-10-11. Sister sells as Lot 97. Top 1% of the breed for Milk and M&G, top 4% for CHB, top 5% for WW and top 15% for CE, YW and 		
	Marb. A top performing 521 daughter with extra extension through the neck and ribs. She is a deep sided heifer with a lot of volume. We have always liked this heifer because of her pedigree, performance and EPDs. She has the po- tential to raise a herd bull. Great cow family!! Dam, 637, is		

a broody, high volume cow that really milks.

ьот 161	KB L1 DOMINETTI 2/13/10 • #43085932	E 088X * = SOD, CHB, DLF, IEF	
CE 2.2 BW 1.7	L1 DOMINO 03396 <i>CHB, DLF, IEF</i> CL 1 DOMINO 6105S CL 1 DOMINETTE 243M	L1 DOMINO 00552 L1 DOMINETTE 96893 <i>DOD</i> CL 1 DOMINO 9126J 1ET * CL 1 DOMINETTE 8151H	
WW 50 YW 80 Milk 23	HH ADVANCE 396N <i>CHB, DLF, IEF</i> KB L1 DOMINETTE 702T KB L1 DOMINETTE 335	CL 1 DOMINO 824H <i>SOD, DLF, IEF</i> HH MS ADVANCE 8037H JA L1 DOMINO 9213 * KB L1 DOMINETTE 823	
M&G 48 REA50 Marb06 CHB\$25	 PE to CL 1 Domino 0100X, 4-5-11 to 8-10-11 (4-10-11). Dam sells as Lot 31. Ranks between 5% and 25% for CE, BW, WW, YW, Milk, M&G, REA and CHB. Very balanced yet strong EPDs for all traits. 		
UND	A top 6105 daughter with a lot a pigmented heifer that has extr rib, muscle mass and volume. H	ra depth of side, spring of	

made 396 daughter by a herd bull producing blood line.



LOT 160 • MONTANA MISS 087X Pasture exposed to HH Advance 6001S, 4-2-11 to 5-15-11 (4-12-11). Pasture exposed to CL 1 Domino 0100X, 5-1611 to 8-10-11.



MONTANA MISS J336 Foundation donor cow that shows up in the pedigrees of many of the cows in the sale.

	162
1	CE 1.1
	BW 3.9
	WW 39
	YW 69
	Milk 23
	M&G 4 2
	REA03
	Marb13
	CHB \$20
	D)

U

LOT

164

CE..... 1.2

BW..... 1.7

WW..... 38

YW..... 66

Milk.... 25 M&G... 44

REA27

Marb...-.06

CHB....\$16

LOT

KB L1 DOMINETTE 091X

2/14/10 • #43085477	* = SUD, CHB, DLF, IEF		
	** = DOD, DLF, HYF, IEF		
CL 1 DOMINO 206M HH ADVANCE 6001S HH MISS ADVANCE 1088L <i>DOD, DLF, IEF</i>	CL 1 DOMINO 9126J 1ET * CL 1 DOMINETTE 825H ** CL 1 DOMINO 824H <i>SOD, DLF, IEF</i> HH MS ADVANCE 8016H		
CL 1 DOMINO 484 <i>SOD, DLF, IEF</i> KB L1 DOMINETE 334 KB L1 DOMINETTE 9100	L1 Domino 890061 <i>DLF, IEF</i> CL 1 Dominette 761 Sh Advancer 409 <i>SOD</i> KB 501 Dominet 4124		
 PE to CL 1 Domino 0100X, 4-5-11 to 8-10-11 (4-24-11). Sister sells as Lot 24. Top 15% of the breed for Milk and above average for 			

CE, M&G, Marb, and CHB,

A pigmented, red necked, very short marked 6001 daughter. Like most 6001 daughters, 091 is very, very long, trim fronted and smooth made. Crossing 0100 on her should be interesting as they complement each other very well. Dam 334 was a very long, feminine, straight lined 484 daughter by a super 409 daughter that goes back to CL 1 Domino 501.



LOT 162 • KB L1 DOMINETTE 091X Pasture exposed to CL 1 Domino 0100X, 4-5-11 to 8-10-11 (4-24-11).

ьот 163	MONTANA MISS 2/15/10 • #43085955
CE 1.6 BW 4.6 WW 59 YW 93 Milk 28 M&G 58 REA41 Marb08 CHB\$28	L1 DOMINO 03396 <i>CHB, D</i> CL 1 DOMINO 6105S CL 1 DOMINETTE 243M KB L1 DOMINO 521R ** MONTANA MISS 760T DLF, H MONTANA MISS 524R DLF, PE to CL 1 Domino 849U PE to CL 1 Domino 0100 Dam sells as Lot 51. Grandam sells as Lot 18 Ranks in the top 1% to 5 Milk, M&G and CHB. Sh REA and the top 30% for
m.	A massive, deep made 610 well balanced. This heifer h

5 094X * = SOD, CHB, DLF, IEF ** = CHB, DLF, HYF, IEF L1 DOMINO 00552 DLF, IEF L1 DOMINETTE 96893 DOD CL 1 DOMINO 9126J 1ET * CL 1 DOMINETTE 8151H CL 1 DOMINO 3138N 1ET CHB MONTANA MISS 310 DOD IYF, IEF GB L1 DOMINO 175E * F, HYF, IEF MONTANA MISS 1164 U, 4-2-11 to 5-15-11 (4-19-11). 0X, 5-16-11 to 8-10-11. 5% of the breed for WW, YW, e also ranks in the top 15% for r Marb. 05 daughter that is thick, yet very has so much going for her, pedi-

gree, performance, EPDs and a powerful cow family. Dam, 760, raised our 2010 top seller, has a 112 WR, has a +37 Milk and one of our best bull calf prospects. Grandam, 524, Lot 18, is a great donor cow - 110 WR, 111 YR, 93 YW and +33 Milk.



LOT 163 • MONTANA MISS 094X Pasture exposed to CL 1 Domino 849U, 4-2-11 to 5-15-11 (4-19-11). Pasture exposed to CL 1 Domino 0100X, 5-16-11 to 8-10-11.



her. 095 is a pigmented, broody heifer with a lot of depth and volume. Her 12 year old dam was a very long, broody, solid marked 5101 daughter that was a consistent producer. She is the great grandam of Lot 165.



LOT 164 • KB L1 DOMINETTE 095X Pasture exposed to CL 1 Domino 0100X, 4-5-11 to 8-10-11 (4-16-11).

	165
1	CE -0.6
	BW 5.5
	WW 52
	YW 82
1	Milk 31
	M&G 57
	REA 02
	Marb .14
1	CHB \$24
	ป้

LOT

MONTANA MISS 099X 2/17/10 • #43

2/17/10 • #43085901	* = SOD, CHB, DLF, IEF	
CL 1 DOMINO 477P <i>CHB, DLF, IEF</i> CL 1 DOMINO 795T 1ET <i>CHB</i> CL 1 DOMINETTE 258M	CL 1 DOMINO 9126J 1ET * CL 1 DOMINETTE 839H <i>DOD, DLF, IEF</i> HH ADVANCE 8093H <i>CHB, DLF, IEF</i> CL 1 DOMINETTE 0113K 1ET	
CL 1 DOMINO 3113N <i>DLF, IEF</i> Montana MISS 559R Montana MISS 237	CL1 DOMINO 182L 1ET <i>DLF, IEF</i> CL1 DOMINETTE 188L JH MARK 9454 1ET DBH L1 MISS DOMINO 981	
• PE to HH Advance 6001S. 4-2-11 to 5-15-11 (4-3-11).		

- · PE to HH Ac
- PE to CL 1 Domino 0100X, 5-16-11 to 8-10-11.
- Ranks in the top 1% of the breed for Milk and M&G and the top 15% for WW, Marb. and CHB.

A very angular fronted, straight lined 795 daughter that is solid marked. She is also a structurally correct, long bodied heifer that has milk bred in her. Dam, 559, is a Fisher cow that is extra long with a 105 WR, a +34 Milk and a top bull calf on her.



LOT 165 • MONTANA MISS 099X Pasture exposed to HH Advance 6001S, 4-2-11 to 5-15-11 (4-3-11). Pasture exposed to CL 1 Domino 0100X, 5-16-11 to 8-10-11.

	ьот 166	
-	CE 1.2	CL
	BW 2.6	17
	WW 54	11
	YW 81	KE
	Milk 26	
1	M&G 53	•
	REA42	
	Marb13	
	CHB \$26	
	Ju L	Oı is

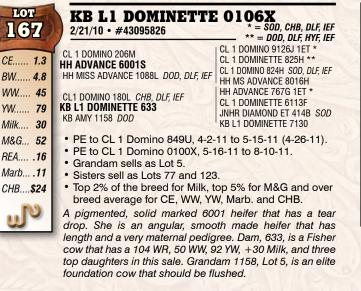
KB L1 DOMINETTE 0 2/18/10 • #43086051	LOOX * = SOD, CHB, DLF, IEF	
L1 DOMINO 03396 <i>CHB, DLF, IEF</i> CL 1 DOMINO 6105S CL 1 DOMINETTE 243M CL 1 DOMINO 592R 1ET <i>CHB</i> KB L1 DOMINETTE 772T KB L1 MARKETTE 243 <i>DLF, IEF</i>	L1 DOMINO 00552 L1 DOMINO 0552 CL 1 DOMINO 9126J 1ET * CL 1 DOMINO 9126J 1ET * CL 1 DOMINO 9126J 1ET * CL 1 DOMINETTE 974J JH MARK 9454 1ET KB L1 DOMINETTE 827	
 PE to CL 1 Domino 0100X, 4-5-11 to 8-10-11 (4-21-11). Dam sells as Lot 55. Top 10% of the breed for WW, Milk, REA and CHB, top 4% for M&G. top 20% for YW and Marb, and top 30% 		

for CE and BW. Very balanced EPDs all across the board.

ne of the very best by one of our top young cows. 0100 a thick made, broody, very deep 6105 daughter. She is a pigmented, yellow, angular fronted heifer that has extra length. Dam, 772, Lot 55, has a 114 WR, +33 Milk and one of our best bull calves nursing her.



LOT 166 • KB L1 DOMINETTE 0100X Pasture exposed to CL 1 Domino 0100X, 4-5-11 to 8-10-11 (4-21-11).





LOT 167 • KB L1 DOMINETTE 0106X Pasture exposed to CL 1 Domino 849U, 4-2-11 to 5-15-11 (4-26-11). Pasture exposed to CL 1 Domino 0100X, 5-16-11 to 8-10-11.

168	2/23/10 • #43158858	
CE1.0 BW 5.2 WW 49 YW 81 Milk 26 M&G 50	CL 1 DOMINO 637S 1ET C CL 1 DOMINO 862U DLF IEF CL 1 DOMINETTE 5131R JD BIG ARTHUR 180 KB DOMINETTE 353N ET ** CL 1 DOMINETTE 7188G • PE to CL 1 Domino 849U, • PE to CL 1 Domino 849U,	
REA .33 Marb .26 CHB \$28	 Sister sells as Lot 169. Top 10% of the breed for I and she also has strong V 	
	A ninmanted wary lang OFC	

LOT

MONTANA MISS 0110X ET 0 • #43158858

	** = DLF, HYF, IEF
HB	L1 DOMINO 03396 CHB, DLF, IEF
пь	CL1 DOMINETTE 118L
	HH ADVANCE 3113N 1ET SOD, CHB
	CL 1 DOMINETTE 291M DOD
	SR BIG ARTHUR H201
	SR MARKETTE L518
	L1 DOMINO 920454 SOD
	CL 1 DOMINETTE 0046

- CL 1 Domino 849U, 4-2-11 to 5-15-11 (5-11-11).
- CL 1 Domino 0100X, 5-16-11 to 8-10-11.
- r sells as Lot 169.
- 0% of the breed for Milk, M&G, Marb. and CHB, she also has strong WW, YW and REA.

A pigmented, very long 862 ET daughter that is trim and smooth up front. She has good depth, volume and a big hip. Dam, 353N, is a great I80 donor cow by a super Cooper cow that sold to Reyes/Jarman Mark Donald, WA. She is the dam of herd bull, KB L1 Domino 894U, who is fast becoming an awesome performance sire. We also have calves by another son, 935.



ume with uniform depth, and is very thick made. 862 was one of Cooper's feature sires this past year, selling many high selling bulls. Here is an opportunity to purchase two of his top daughters. 0119's full ET brothers were well received in our 2011 sale.

ьот 170	MONTANA MISS O 2/26/10 • #43086172	120X * = SOD, CHB, DLF, IEF	
CE 5.8 BW 0.6 WW 54 YW 83 Milk 29	CL 1 DOMINO 590R <i>CHB, DLF, IEF</i> CL 1 DOMINO 7110T <i>CHB</i> CL 1 DOMINETTE 332N <i>DOD</i> CL 1 DOMINO 592R 1ET <i>CHB</i> MONTANA MISS 888U MONTANA MISS 455P	CL 1 DOMINO 246M SOD, DLF, IEF CL 1 DOMINETTE 258M CL 1 DOMINO 9126J 1ET * CL 1 DOMINETTE 875H CL 1 DOMINO 9126J 1ET * CL 1 DOMINO 9126J 1ET * CL 1 DOMINETTE 974J HH ADVANCE 70466 DLF, IEF MONTANA MISS 756	
M&G 56 REA 20 Marb 14 CHB\$25	 PE to CL 1 Domino 849U, 4-2-11 to 5-15-11 (4-5-11). PE to CL 1 Domino 0100X, 5-16-11 to 8-10-11. Dam sells as Lot 90. Ranks in the top 1% of the breed for CE, top 2% for Milk and M&G, top 5% for BW, top 10% for WW and CHB and strong carcass and YW EPD's. A very feminine, smooth fronted, short marked 7110 daugh- ter that is long, thick, correct and uniformly balanced. Dam, 888, has a 111 WR, +32 Milk and a lot of thickness 		

0120, check her out. She is bred to be a producer.

LOT 168 • MONTANA MISS 0110X ET Pasture exposed to CL 1 Domino 849U, 4-2-11 to 5-15-11 (5-11-11). Pasture exposed to CL 1 Domino 0100X, 5-16-11 to 8-10-11.



LOT 169 • MONTANA MISS 0119X ET Pasture exposed to HH Advance 6001S, 4-2-11 to 5-15-11 (4-12-11). Pasture exposed to CL 1 Domino 0100X, 5-16-11 to 8-10-11.



LOT 170 • MONTANA MISS 0120X Pasture exposed to CL 1 Domino 849U, 4-2-11 to 5-15-11 (4-5-11). Pasture exposed to CL 1 Domino 0100X, 5-16-11 to 8-10-11.

	TRAT
1	CE 3.
	BW 1.4
	WW 5
	YW 84
	Milk 2
	M&G 5
	REA2
	Marb .0 1
	CHB \$2
	0.9

TOT

MONTANA MISS 0131X

	3/05/10 • #43086076	* = SOD, CHB, DLF, IEF
.8 .4 .8 .4 .4 .8	CL 1 DOMINO 648S <i>CHB, DLF, IEF</i> CL 1 DOMINO 849U <i>DLF, IEF</i> CL 1 DOMINETTE 591R 1ET JA L1 DOMINO 6002S MONTANA MISS 816U MONTANA MISS 657	CL 1 DOMINO 461P 1ET <i>CHB, DLF, IEF</i> CL 1 DOMINETTE 249M CL 1 DOMINO 3162N <i>CHB, DLF, IEF</i> CL 1 DOMINETTE 767G <i>DOD</i> GB L1 DOMINO 935C <i>CHB, DLF, IEF</i> JA L1 DOMINETTE 9203 CL 1 DOMINO 417P <i>CHB, DLF, IEF</i> MONTANA MISS 429P
7	 PE to CL 1 Domino 0100X, Dam sells as Lot 69. 	4-5-11 to 8-10-11 (4-26-11).
25 17	 It is very hard to find EPDs Top 1-10% of the breed for 	

and CHB. She also has strong YW and carcass EPDs.

A pigmented, red necked, short marked, growthy 849 daughter that is correct and very long sided with a straight, square hip. Dam 816, Lot 69, is a long, short marked 6002 daughter with a 107 WR with low birth weight cow families behind her.



LOT 171 • MONTANA MISS 0131X Pasture exposed to CL 1 Domino 0100X, 4-5-11 to 8-10-11 (4-26-11).

ьот 172	KB L1 DOMINETTE 0143X <i>DLF, HYF, IEF</i> 3/21/10 • #43085902 * = SOD, CHB, DLF, IEF		
CE. 2.9	** = DOD, DLF, HYF, IEF		
BW 2.2	CL 1 DOMINO 3138N 1ET CHB KB L1 DOMINO 521R CHB, DLF, HYF, IEF KB L1 DOMINO 521R CHB, DLF, HYF, IEF		
WW 51	MONTANA MISS 310 DOD MONTANA MISS 837		
YW 84 Milk 36	KB L1 DOMINO 454P DLF, IEF CL 1 DOMINO 9126J 1ET *		
M&G 61	KB L1 DOMINETTE 601 <i>DLF, IEC</i> KB L1 DOMINETTE 423P <i>DLF, IEC</i> KB L1 DOMINETTE 053		
REA13	 PE to HH Advance 6001S, 4-2-11 to 5-15-11 (4-14-11). PE to CL 1 Domino 0100X, 5-16-11 to 8-10-11. Top 1% of the breed for Milk and M&G and the top 20% or better for CE, BW, WW, YW, Marb. and CHB. 		
Marb14			
CHB \$24			
JUN I	A solid marked, feminine made 521 daughter that is very long and clean made. She is double bred, 9126 and 484.		

long and clean made. She is double bred, 9126 and 484. Dam, 601, is a short marked, very long, thick made 454 daughter that really milks...112 WR, 87 YW and +32 Milk.





LOT 172 • KB L1 DOMINETTE 0143X Pasture exposed to HH Advance 6001S, 4-2-11 to 5-15-11 (4-14-11). Pasture exposed to CL 1 Domino 0100X, 5-16-11 to 8-10-11.



17	4
CE	1.8
BW	3.5
WW	49
YW	80
Milk	31
M&G	55
REA	.18
Marb	.16
СНВ	\$25
	0

TOT

MONTANA MISS 01 4/16/10 • #43085951	63X. = SOD, CHB, DLF, IEF ** = DOD, DLF, HYF, IEF	
CL 1 DOMINO 206M HH Advance 6001S HH Miss Advance 1088L <i>DOD, DLF, IEF</i>	CL 1 DOMINO 9126J 1ET * CL 1 DOMINETTE 825H ** CL 1 DOMINO 824H <i>SOD, DLF, IEF</i> HH MS ADVANCE 8016H	
CL 1 DOMINO 592R 1ET <i>CHB</i> MONTANA MISS 753T MONTANA MISS 306 <i>DLF, IEF</i>	CL 1 DOMINO 9126J 1ET * CL 1 DOMINETTE 974J CL 1 DOMINO 484 <i>SOD, DLF, IEF</i> MONTANA MISS 0144	
• PE to CL 1 Domino 849U, 4-2-11 to 5-15-11 (4-29-11).		

- PE to CL 1 Domino 0100X, 5-16-11 to 8-10-11.
- Dam sells as Lot 49.

Ranks in the top 1% of the breed for Milk, top 2% for M&G and above average for CE, BW, WW, YW, Marb. and CHB.

A highly pigmented, short marked, long bodied 6001 daughter that is neat fronted and straight lined. Lots of potential in this heifer. Dam, 753, Lot 49, is a high volume, thick made 592 daughter with a 104 WR and +31 Milk. Her dam, 306, was a super producer that Grizzly Ranch, CO, purchased and is backed by powerful cows.

тот 175		X OD, CHB, DLF, IEF DOD, DLF, HYF, IEF
CE 2.1 BW 4.1 WW 53 YW 85 Milk 33	KB L1 DOMINO 5138N TEI CHB KB L1 DOMINO 521R CHB, DLF, IEF, HYF MONTANA MISS 310 DOD JNHR DIAMOND ET 414B SOD OXH CBYSTAL 2245	OND 12Z ET 41Y OMINO 5158 <i>SOD, CHB</i>
M&G 60 REA32 Marb04 CHB\$25	 PE to CL 1 Domino 0430, 4-7-11 to 3-13-11 (4-13-17). PE to CL 1 Domino 0100X, 5-16-11 to 8-10-11. Top 1% of the breed for Milk and M&G, top 15% or bet ter for WW. YW and CHB, and she has strong carcass 	

with size, volume and thickness...104 WR, +0.53 REA and +28 Milk.



176
CE 1.8
BW 3.3
WW 44
YW 70
Milk 30
M&G 52
REA11
Marb .15
CHB \$22
N

TOT

MONTANA MISS 01 8/27/10 • #43164359	82X * = SOD, CHB, DLF, IEF ** = DOD, DLF, HYF, IEF
CL 1 DOMINO 206M I H Advance 6001s HH Miss Advance 1088L <i>Dod, DLF, Ief</i>	CL 1 DOMINO 9126J 1ET * CL 1 DOMINETTE 825H ** CL 1 DOMINO 824H <i>SOD, DLF, IEF</i> HH MS ADVANCE 8016H
	CL 1 DOMINO 212M *

CL 1 DOMINETTE 0112K 1ET

HH ADVANCE 0072K DLF. IEF

MONTANA MISS 1128

CL 1 DOMINO 417P CHB, DLF, IEF **MONTANA MISS 680**

MONTANA MISS 389 DOD, DLF, IEF

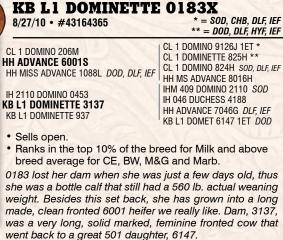
- · Sells open.
- · Grandam sells as Lot 13.
- · Ranks in the top 2% of the herd for Milk, top 5% for M&G and top 15% for Marb.

A thick made, high volume heifer with good length and depth of body. She was the heaviest heifer at weaning, and she is bred to be a top cow. Dam, 680, is a Fisher cow that has frame, length and extra body capacity...109 WR and +30 Milk. Grandam, 389, produced our best fall bull calf.



LOT 176 • MONTANA MISS 0182X

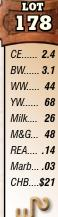
ьот	8/1
177	8/1
CE 1.5	CL 1
BW 2.1	HH A
WW 37	HH N
YW 60 Milk 25 M&G 44	KB L KB L
REA .16 Marb .08 CHB \$18	• R b 018 she
J	wei
L	maa





Ken Baker, Ken Bieber, Vern Rausch

FALL YEARLING HEIFERS



MONTANA MISS 0184X * = SOD, CHB, DLF, IEF 8/28/10 • #43164352 ** = DOD, DLF, HYF, IEF CL 1 DOMINO 206M CL 1 DOMINO 9126J 1ET * HH ADVANCE 6001S CL 1 DOMINO 824H SOD, DLF, IEF

HH MS ADVANCE 8016H CL 1 DOMINO 7120G ET

HH MS ADVANCE 8084H

MONTANA MISS 803 1ET

HH ADVANCE 7046G DLF. IEF

HH MISS ADVANCE 1088L *DOD, DLF, IEF* HH ADVANCE 0072K *DLF, IEF* **MONTANA MISS 390** MONTANA MISS 1118

Sells open.

- Dam sells as Lot 14.
 - Sisters sell as Lots 29 and 101.

• Ranks in the top 10% of the breed for Milk, and she is in the top 25% or better for CE, BW and M&G.

This heifer has a lot of potential to be a top cow. She is a trim made, long 6001 daughter by one of our best cows and cow families. Dam, Lot 14, is a very feminine, high volume, yellow 0072 daughter that has been a producer with high selling bulls and super daughters...108 WR.



LOT 178 • MONTANA MISS 0184X

ьот 179	MONTANA MISS 0188X. 9/03/10 • #43164356 ** = DOD, DLF, HYF, IEH	
CE 1.3 BW 2.6	CL 1 DOMINO 206M HH ADVANCE 6001S HH MISS ADVANCE 1088L <i>DOD, DLF, IEF</i> HH MS ADVANCE 8016H	F
WW 41 YW 71 Milk 25	L1 DOMINO 97349 KB L1 DOMINETTE 569R KB L1 DOMINETTE 640 L1 DOMINO 501 <i>SOD, DLF, HYF,</i> KB 011 DOMINET 394	IEF
M&G 46 REA .22 Marb .09	 Sells open. Dam sells as Lot 19. Ranks in the top 10% of the breed for Milk and above average for CE, BW, M&G, REA and Marb. 0188 is a pigmented, smooth made 6001 daughter that has a balanced, moderate frame. Dam, Lot 19, is a moderate framed, thick made, massive, yet feminine fronted 	
CHB \$21		

7349 daughter by a great 501 donor cow.

LOT **KB L1 DOMINETTTE 0190X** 180 * = SOD, CHB, DLF, IEF ** = DOD, DLF, HYF, IEF 9/07/10 · #43164368 CL 1 DOMINO 9126J 1ET * CE..... 0.5 CL 1 DOMINO 206M HH ADVANCE 6001S CL 1 DOMINETTE 825H ** BW..... 4.5 CL 1 DOMINO 824H SOD, DLF, IEF HH MISS ADVANCE 1088L DOD, DLF, IEF HH MS ADVANCE 8016H WW..... 41 L1 DOMINO 00499 L1 DOMINO 02336 MONTANA MISS 7140T YW..... 64 L1 DOMINETTE 95443 JA L1 DOMINO 503 2ET SOD Milk.... 25 **MONTANA MISS 837** MONTANA MISS J236 DOD M&G... 45 · Sells open. REA.... .04 · Dam sells as Lot 65. • Ranks in the top 10% of the breed for Milk and above average for CE, M&G, Marb. and CHB. CHB....\$19 A big framed, thick made 6001 daughter with eye pigment

A big framed, thick made 6001 daughter with eye pigment and a lot of depth and volume. Dam 7140, Lot 65, is a big, yellow, long made, good milking 02366 daughter with 105 WR

ьот 181

CE..... 2.1

BW..... 2.4

WW..... 37

YW..... 64

Milk.... 26

M&G... 45

REA.... .21

Marb...-.03

CHB....\$17

KB L1 DOMINETTE	0191X
9/07/10 • #43164357	* = SOD, CHB, DLF, IEF ** = DOD, DLF, HYF, IEF

CL 1 DOMINO 9126J 1ET *

CL 1 DOMINETTE 825H **

HH MS ADVANCE 8016H

BEL L DIAMOND 12Z ET

MONTANA MS 6152 1ET

CH AP AMY 41Y HH ADVANCE 7046G *DLF, IEF*

CL 1 DOMINO 824H SOD, DLF, IEF

CL 1 DOMINO 206M HH ADVANCE 6001S HH MISS ADVANCE 1088L DOD, DLF, IEF JNHR DIAMOND ET 414B SOD KB AMY 614 MONTANA MISS 1142

· Sells open.

• Ranks in the top 10% of the breed for Milk and the top 25% or better for CE, BW and M&G.

0191 is a red necked, growthy 6001 daughter that has extra length and spring of rib. We feel this heifer has a lot of potential. Dam, 614, is a partnership cow by the great female sire, 414. She is a short marked, straight lined cow with a super udder.



LOT 181 • KB L1 DOMINETTE 0191X

FALL YEARLING HEIFERS



YW..... 74

Milk.... 29 M&G... 52

REA.... .32

Marb...**-.02**

CHB....**\$22**

MONTANA MISS 0196X ** = SOD, CHB, DLF, IEF 9/26/10 • #43164362 *** = DDD, DLF, HYF, IEF CL 1 DOMINO 206M CL 1 DOMINO 9126J 1ET * HH ADVANCE 6001S CL 1 DOMINO 926H *** UNUMER ADVANCE 10001 DOD DUE // EF CL 1 DOMINO 206M CL 1 DOMINO 9126J 1ET * CL 1 DOMINO 206M CL 1 DOMINO 9126J 1ET * CL 1 DOMINO 206M CL 1 DOMINO 9126J 1ET * CL 1 DOMINO 206M CL 1 DOMINO 9126J 1ET * CL 1 DOMINO 206M CL 1 DOMINO 9126J 1ET *

HH MS ADVANCE 8016H BEL L DIAMOND 12Z ET

CL 1 DOMINO 501 ***

MONTANA MISS 543

CH AP AMY 41Y

HH MISS ADVANCE 1088L DOD, DLF, IEF JNHR DIAMOND ET 414B SOD DBH MS D-BAR DIAMOND STAR 1173 DLF, IEF MONTANA MISS 728

• Sells open.

- Dam sells as Lot 6.
- Top 2% of the breed for Milk, top 5% for M&G, top 30% for REA and above average for CE, WW, YW and CHB.

This is one of the best by an elite donor cow. She is a pigmented, red necked, solid marked 6001 daughter that is big, long and thick. Dam, Lot 6, is an elite cow with a 113 WR and a +28 Milk.



LOT 182 · MONTANA MISS 0196X

	ьот 183	MONTANA MISS 0199X 10/14/10 • #43164360 *= SOD, CHB, DLF, IEF ** = DOD, DLF, HYF, IEF
2	CE 2.5 BW 3.4	CL 1 DOMINO 373N <i>CHB, DLF, IEF</i> KB L1 DOMINO 641 MONTANA MISS 455P CL 1 DOMINO 048K <i>DLF, IEF</i> CL 1 DOMINO 048K <i>DLF, IEF</i> MONTANA MISS 455P
	WW 42 YW 70 Milk 28	CL 1 DOMINO 3138N 1ET CHB MONTANA MISS 790T MONTANA MISS 498P CL 1 DOMINO 9126J 1ET* CL 1 DOMINO 9
	M&G 49 REA .17 Marb .09	 Sells open. Dam sells as Lot 58. Ranks in the top 3% of the breed for Milk and top 25% for CE, Marb. and CHB.
	СНВ \$21	This mid October 641 daughter has pigment, length, cor- rectness and balance. Dam, Lot 58, is a solid marked, high volume 3138 daughter with a +27 Milk.



LOT 183 · MONTANA MISS 0199X



HH ADVANCE 7046G



SNS 47G SILVER DANDY 11J